SABA Class Assign

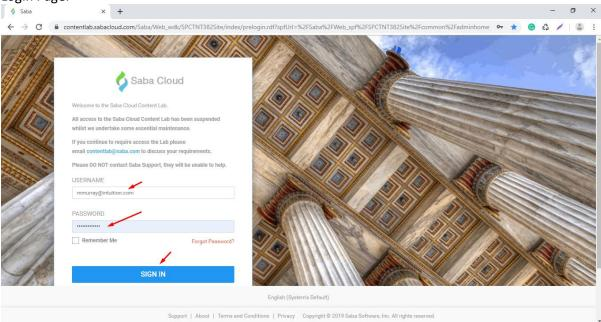
SABA:

https://contentlab.sabacloud.com/Saba/Web_wdk/SPCTNT382Site/index/prelogin.rdf?spfUrl=%2FSaba%2FWeb_spf%2FSPCTNT382Site%2Fcommon%2Fadminhome

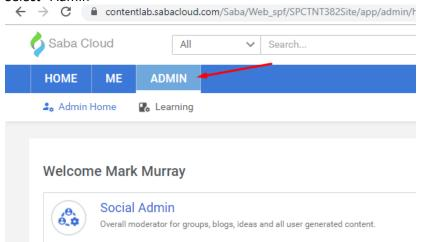
User Name: mmurray@intuition.com

Password: SabaCloud2015

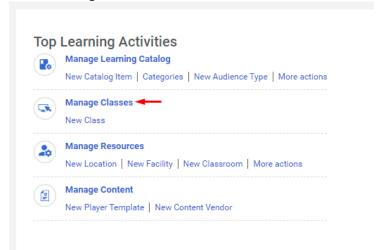
Login Page:



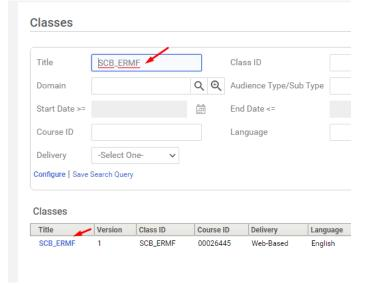
Select "Admin"



Select "Manage Classes"



Search by "Class Name" and click on uploaded package name



Click on "Activities" and "Add Activities"



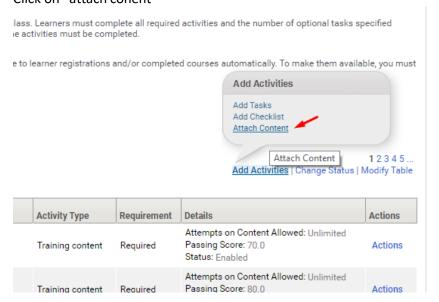
that learners can use to complete this class. Learners must complete all required activities and the number of optional tanalso suggest the sequence in which the activities must be completed.

nade to activities are not made available to learner registrations and/or completed courses automatically. To make them sh these changes after you are done.

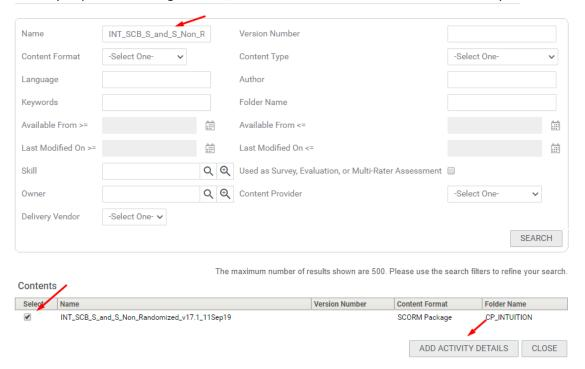
to Complete 0

Add Activities | Change St

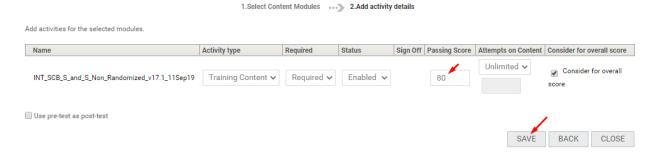
Click on "attach conent"



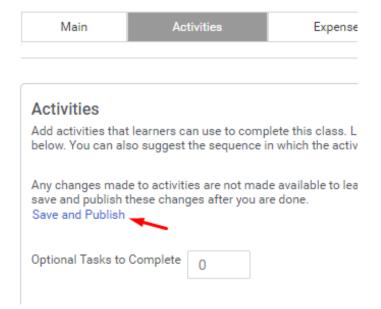
Search by "Uploaded Package Name", Select on check box and click on "Add Activity Details"



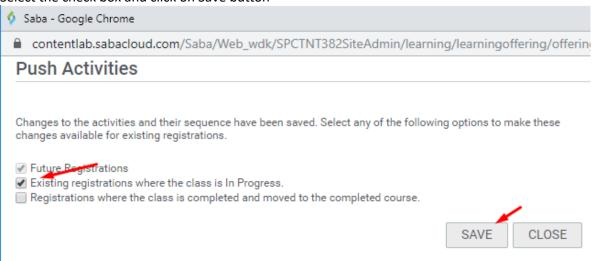
Add "80" as passing score and click on save button



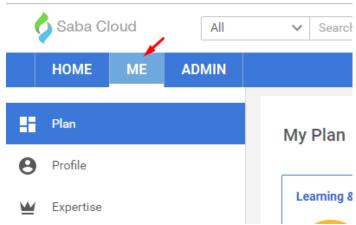
Select "Save and Publish"

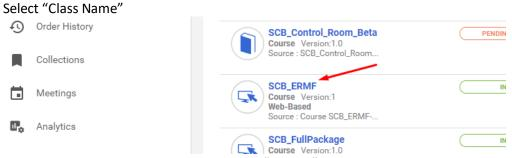


Select the check box and click on Save button



Click on "Me"





Launch the assigned package by clicking on "Launch" button.

